# Shower-Wash Procedure

## **Adults**

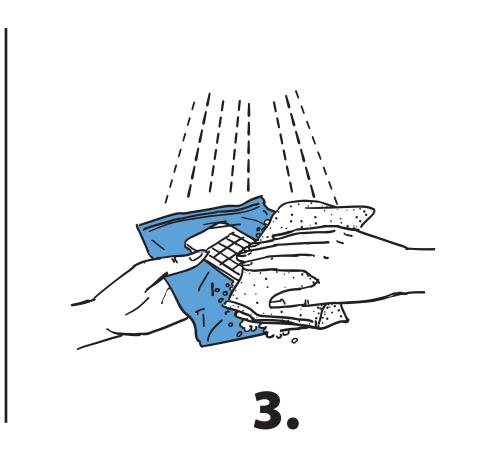
## Follow illustrated steps 1 - 4

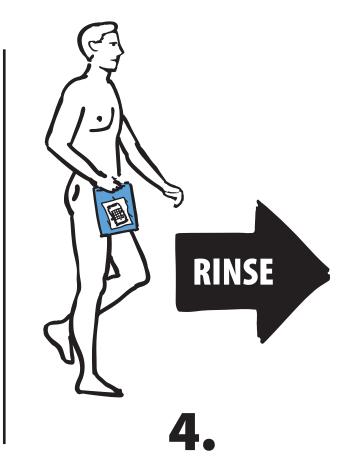
You will have 45 seconds to wash.

- 1. The water has shampoo in it shampoo your hair and wash all parts of your body.
- 2. Pay special attention to the face, armpits and genitals
- 3. Wash your Blue bag #1.
- 4. Move into the rinse section.







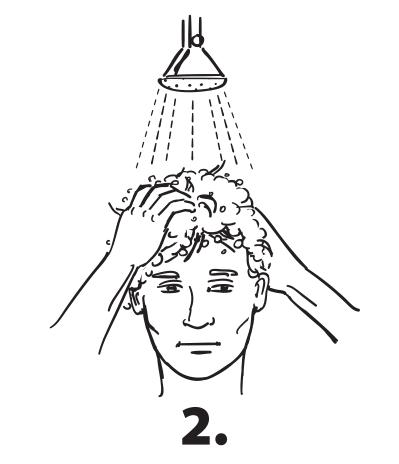


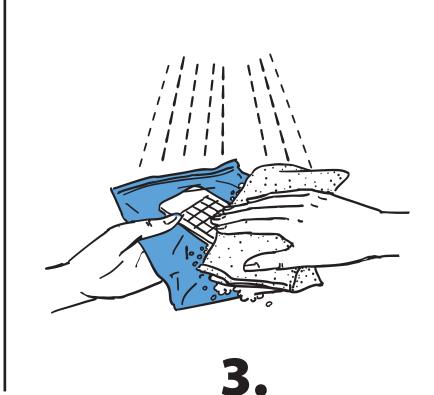
Parents with an Infant or Toddler

#### Follow illustrated steps 1 - 4

- 1. Shampoo and wash your infant's hair and body thoroughly.
- 2. Put your infant back in the basket and shower yourself.
- 3. Wash your Blue bag #1.
- 4. Take your infant and move into the rinse section.









# Parents with a Young Child

#### Follow illustrated steps 1 - 4

- 1. Help your child shampoo hair and wash body thoroughly.
- 2. Adult then shampoo hair and wash body thoroughly paying special attention to armpits and genitals.
- 3. Wash your Blue bag #1.
- 4. Take your child and move into the rinse section.

